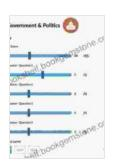
Steps To Ap Government Politics 2024: A Comprehensive Guide

The 2024 election is an important one, and it is essential that you are prepared to participate. The following guide will provide you with everything you need to know about the upcoming election, including voter registration, early voting, and election day procedures.



5 Steps to a 5: AP U.S. Government & Politics 2024

by Pamela K. Lamb

★ ★ ★ ★ 4.6 out of 5
Language : English
File size : 50398 KB
Text-to-Speech : Enabled
Screen Reader : Supported
Enhanced typesetting : Enabled
Print length : 352 pages



1. Voter Registration

The first step to voting is to register. You can register to vote online, by mail, or in person. The deadline to register to vote in the 2024 election is October 1, 2024.

Online Voter Registration

To register to vote online, you will need to visit your state's voter registration website. You will need to provide your name, address, date of birth, and

Social Security number. You will also need to choose a political party affiliation.

Mail-In Voter Registration

To register to vote by mail, you can download a voter registration form from your state's voter registration website. You will need to fill out the form and mail it to your local election officials. You can also find voter registration forms at your local library or post office.

In-Person Voter Registration

To register to vote in person, you can visit your local election officials' office. You will need to provide the same information that is required for online and mail-in voter registration.

2. Early Voting

Early voting is a great way to avoid the long lines on election day. Early voting typically begins two to three weeks before election day. You can check your state's voter registration website to find out when early voting begins in your area.

How to Vote Early

To vote early, you will need to visit your local polling place. You will need to bring your voter registration card or a government-issued ID.

3. Election Day

Election day is Tuesday, November 5, 2024. On election day, you will need to visit your local polling place. You will need to bring your voter registration card or a government-issued ID.

When to Vote

Polls are typically open from 7:00 AM to 8:00 PM on election day. However,

you may be able to vote earlier or later depending on your state's laws. You

can check your state's voter registration website to find out the hours that

your polling place will be open.

What to Bring

When you go to vote, you will need to bring your voter registration card or a

government-issued ID. You may also want to bring a sample ballot so that

you can familiarize yourself with the candidates and the issues.

How to Vote

When you arrive at your polling place, you will be asked to sign in. You will

then be given a ballot. You will need to fill out the ballot and return it to a

poll worker.

Voting is one of the most important rights that we have as citizens. By

following the steps outlined in this guide, you can make sure that you are

prepared to vote in the 2024 election.

For more information about the 2024 election, please visit the following

website:

Vote.org


5 Steps to a 5: AP U.S. Government & Politics 2024

by Pamela K. Lamb

★★★★ 4.6 out of 5


Language : English

File size : 50398 KB




Text-to-Speech : Enabled
Screen Reader : Supported
Enhanced typesetting : Enabled
Print length : 352 pages





The Quirky Tourist Guide To Ushuaia: The Gateway To Antarctica

Ushuaia, the southernmost city in the world, is a fascinating place to visit. It's a...



Preparation and Support for Teacher Assessment: Leckie Complete Revision Practice

Teacher assessment is an important part of physical education (PE) in the United Kingdom. It is used to assess students' progress and achievement in PE, and to provide...